

# **DAILY SPICES REPORT**

26 Jun 2025

- JEERA
- DHANIYA
- TURMERIC



Kedia Stocks & Commodities Research Pvt. Ltd.





## **NCDEX Future Market Update**

Commodity	Expiry	Open	High	Low	Close	% Change
TURMERIC	20-Aug-25	14,328.00	14,368.00	13,780.00	13,834.00	-3.47
TURMERIC	20-Oct-25	14,662.00	14,674.00	14,162.00	14,232.00	-3.32
JEERA	18-Jul-25	19,250.00	19,785.00	19,250.00	19,610.00	1.90
JEERA	20-Aug-25	19,445.00	19,880.00	19,445.00	19,765.00	1.78
DHANIYA	18-Jul-25	7,082.00	7,148.00	7,002.00	7,050.00	-0.90
DHANIYA	20-Aug-25	7,170.00	7,196.00	7,050.00	7,104.00	-1.06

#### **Spot Market Update**

Commodity	Place	Price	% Chg
Jeera	उंझा	19,838.10	0.53
Jeera	जोधपुर	21,000.00	0
Dhaniya	गोंडल	7,145.55	-0.41
Dhaniya	कोटा	7,764.40	1.51
Turmeric (Unpolished)	निजामाबाद	13,703.20	0.97
Turmeric (Farmer Polished)	निजामाबाद	14,415.15	0.05

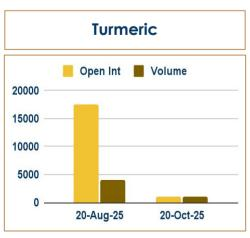
#### **Currency Market Update**

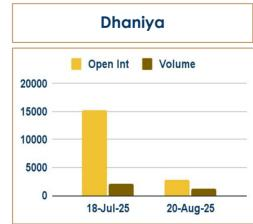
Currency	Country	Rates
USDINR	India	85.97
USDCNY	China	7.18
USDBDT	Bangladesh	121.48
USDHKD	Hongkong	7.85
USDMYR	Malaysia	4.23
USDAED	UAE	3.67
EURUSD	Europe	1.17

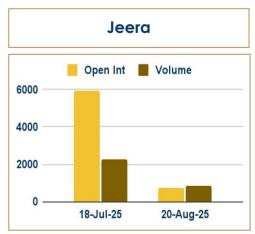
## **Open Interest Snapshot**

Commodity	Expiry	% Change	% Oi Change	Oi Status
TURMERIC	20-Aug-25	-3.47	0.51	Fresh Selling
TURMERIC	20-Oct-25	-3.32	37.65	Fresh Selling
JEERA	18-Jul-25	1.90	-7.23	Short Covering
JEERA	20-Aug-25	1.78	55.21	Fresh Buying
DHANIYA	18-Jul-25	-0.90	-4.60	Long Liquidation
DHANIYA	20-Aug-25	-1.06	41.69	Fresh Selling

#### OI & Volume Chart







Page No. 2











## **Technical Snapshot**



## BUY JEERA JUL @ 19500 SL 19200 TGT 19800-20000. NCDEX

Spread JEERA AUG-JUL 155.00

#### **Observations**

Jeera trading range for the day is 19020-20080.

Jeera gained on short covering after prices dropped due to weak domestic and export demand.

Ample existing stock and comfortable supply are dampening price prospects.


Global supply disruptions haven't translated into higher Indian exports due to tepid demand.

In Unjha, a major spot market, the price ended at 19838.1 Rupees gained by 0.53 percent.

#### **Trading Levels**

Commodity	Expiry	Close	R2	R1	PP	\$1	\$2
JEERA	18-Jul-25	19,610.00	20080.00	19850.00	19550.00	19320.00	19020.00
JEERA	20-Aug-25	19,765.00	20140.00	19960.00	19700.00	19520.00	19260.00







### **Technical Snapshot**



## BUY DHANIYA JUL @ 7050 SL 6950 TGT 7150-7250. NCDEX

**Spread** 

DHANIYA AUG-JUL

54.00

#### **Observations**

Dhaniya trading range for the day is 6920-7212.

Dhaniya prices dropped amid higher arrivals and sluggish off-season demand.

Old stock continues to flow into mandis, pressuring prices further.

A large amount of old stock coming into the market as well as new crop weighed on prices.

In Gondal, a major spot market, the price ended at 7145.55 Rupees dropped by -0.41 percent.

#### **Trading Levels**

Commodity	Expiry	Close	R2	R1	PP	\$1	\$2
DHANIYA	18-Jul-25	7,050.00	7212.00	7130.00	7066.00	6984.00	6920.00
DHANIYA	20-Aug-25	7,104.00	7262.00	7182.00	7116.00	7036.00	6970.00











## **Technical Snapshot**



#### BUY TURMERIC AUG @ 13700 SL 13400 TGT 14000-14200. NCDEX

**Spread** 

URMERIC OCT-AUG

398.00

#### **Observations**

Turmeric trading range for the day is 13406-14582.

Turmeric prices dropped due to weak domestic and export demand.

Arrivals rose to 13,660 quintals vs. 11,940 in the previous session, indicating increased availability

Turmeric exports during Apr - Mar 2025, jump by 8.83 percent at 176325.34 tonnes compared to Apr - Mar 2024.

In Nizamabad, a major spot market, the price ended at 14415.15 Rupees gained by 0.05 percent.

#### **Trading Levels**

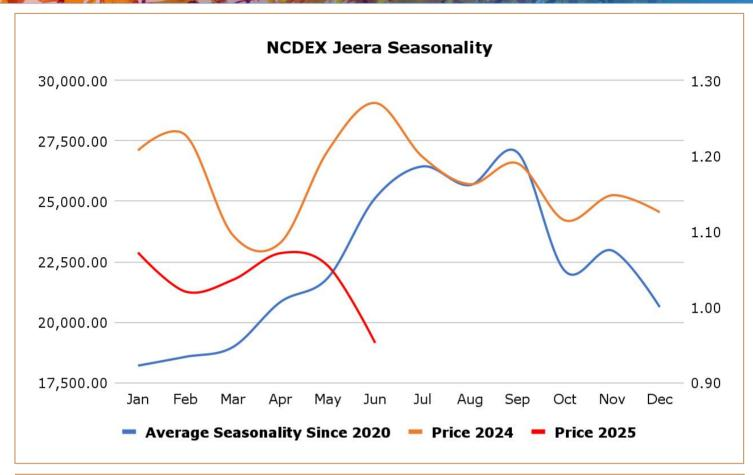
Commodity	Expiry	Close	R2	R1	PP	<b>S</b> 1	<b>S2</b>
TURMERIC	20-Aug-25	13,834.00	14582.00	14208.00	13994.00	13620.00	13406.00
TURMERIC	20-Oct-25	14,232.00	14868.00	14550.00	14356.00	14038.00	13844.00

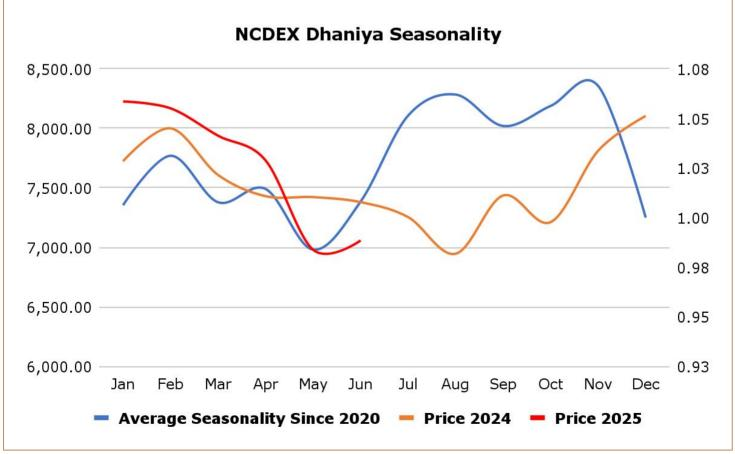






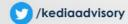




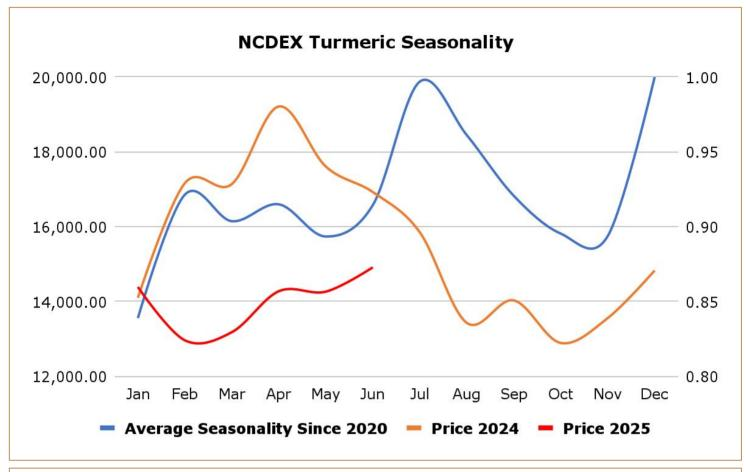


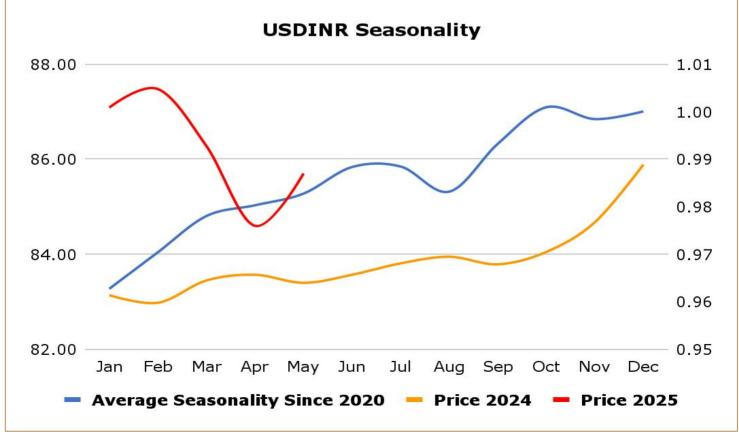






















This Report is prepared and distributed by Kedia Stocks & Commodities Research Pvt Ltd. Our SEBI REGISTRATION NUMBER - INH000006156. for information purposes only. The recommendations, if any, made herein are expressions of views and/or opinions and should not be deemed or construed to be neither advice for the purpose of purchase or sale through KSCRPL nor any solicitation or offering of any investment /trading opportunity. These information/opinions/ views are not meant to serve as a professional investment guide for the readers. No action is solicited based upon the information provided herein. Recipients of this Report should rely on information/data arising out of their own investigations. Readers are advised to seek independent professional advice and arrive at an informed trading/investment decision before executing any trades or making any investments. This Report has been prepared on the basis of publicly available information, internally developed data and other sources believed by KSCRPL to be reliable. KSCRPL or its directors, employees, affiliates or representatives do not assume any responsibility for or warrant the accuracy, completeness, adequacy and reliability of such information/opinions/ views. While due care has been taken to ensure that the disclosures and opinions given are fair and reasonable, none of the directors, employees, affiliates or representatives of KSCRPL shall be liable for any direct, indirect, special, incidental, consequential, punitive or exemplary damages, including lost profits arising in any way whatsoever from the information/opinions/views contained in this Report. The possession, circulation and/or distribution of this Report may be restricted or regulated in certain jurisdictions by appropriate laws. No action has been or will be taken by KSCRPL in any jurisdiction (other than India), where any action for such purpose (s) is required. Accordingly, this Report shall not be possessed, circulated and/ or distributed in any such country or jurisdiction unless such action is in compliance with all applicable laws and regulations of such country or jurisdiction. KSCRPL requires such a recipient to inform himself about and to observe any restrictions at his own expense, without any liability to KSCRPL. Any dispute arising out of this Report shall be subject to the exclusive jurisdiction of the Courts in India.



## **KEDIA STOCKS & COMMODITIES RESEARCH PVT LTD**

Mumbai, India

SEBI REGISTRATION NUMBER - INHO00006156

For more details, please contact: +91 93234 06035 / 96195 51022

Email: info@kediaadvisory.com